# VITAPAN EXCELL®

Perfect shape. Shade accuracy. Light dynamics.



VITA shade determination

VITA shade communication

VITA shade reproduction

VITA shade control

Date of issue: 2022-03

VITA – perfect match.







# **BRILLIANT VITALITY IN SHAPE, SHADE AND PLAY OF LIGHT**



What?

What for?

With what?

- VITAPAN EXCELL is a new generation of MRP composite anterior tooth that boasts a brilliant play of shape, shade and light for natural-looking dentures.
- VITAPAN EXCELL is particularly suited to highly esthetic full, partial and implantretained dentures.
- VITAPAN EXCELL Anterior and VITAPAN LINGOFORM Posterior are the matched, multifunctional combination for all common occlusal concepts.







**Simple fabrication** 

**Brilliant vitality** 

**Reliable shade reproduction** 

High durability

- Simple fabrication of esthetic dentures, thanks to lifelike moulds with "golden" proportions
- Achieve a brilliant and natural play of shade and light, thanks to anterior teeth with lifelike light dynamics
- Facilitates reliable shade reproduction, thanks to excellent shade accuracy that matches the shade guide
- High durability you can rely on, thanks to abrasion-stable MRP composite materials

# Criteria for a new generation

## An anterior tooth requires:

- √ "Golden" proportions in terms of length, width, etc.
- ✓ Aligned tooth axes
- ✓ Natural angle/curvature characteristics

#### An anterior tooth needs:

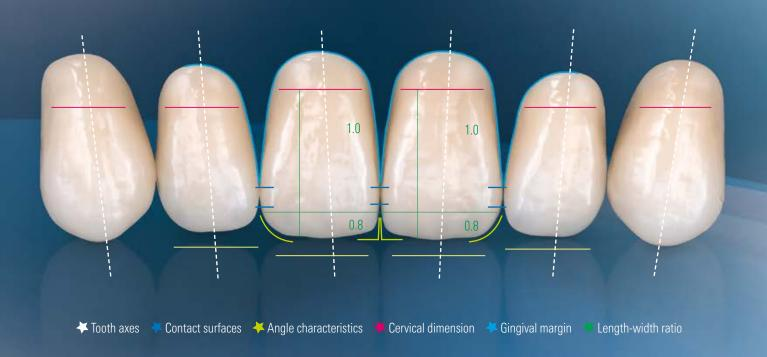
- ✓ Natural light transmission
- ✓ Vitality in light dynamics

## An anterior tooth must have:

- ✓ Excellent shade accuracy in accordance with the VITA shade standard
- ✓ A harmonious shade transition

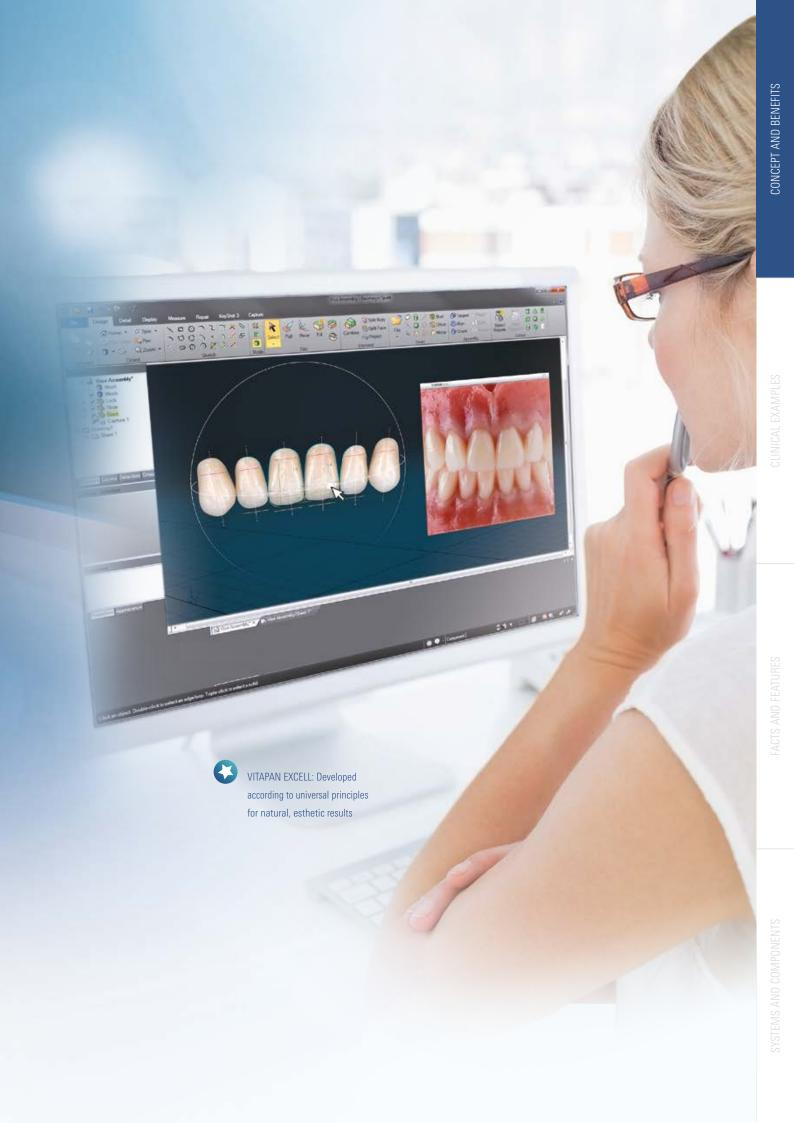


# THE PROSTHETIC TOOTH WITH GOLDEN PROPORTIONS



#### **VITAPAN EXCELL allows for:**

- Easy replication of the natural symmetry thanks to moulds with a well-balanced length/width ratio
- Convenient reproduction of the tooth position thanks to anterior teeth with aligned tooth axes



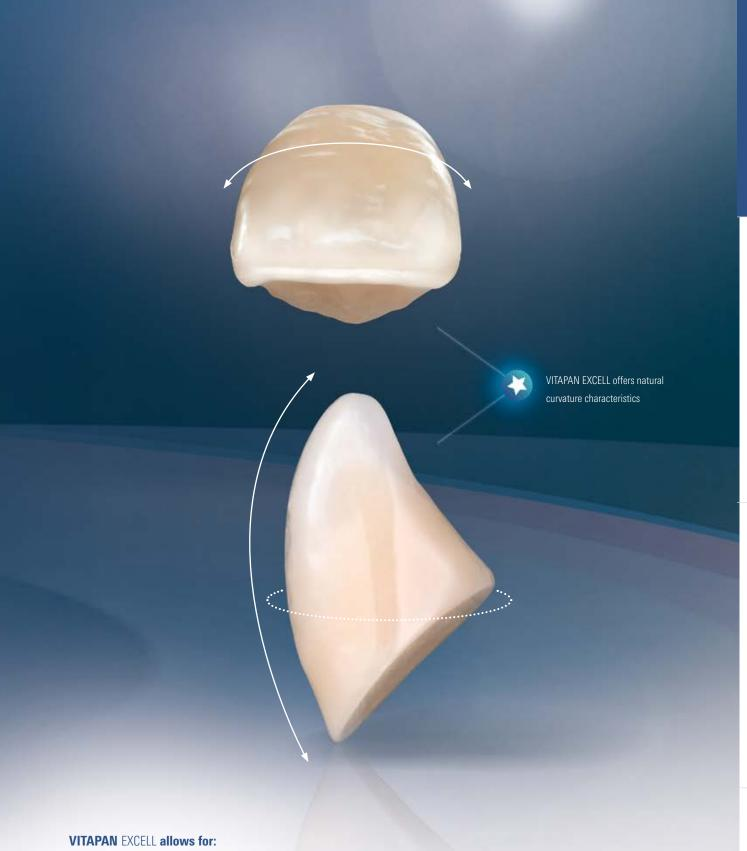
# **DESIGNED BASED ON NATURAL TEETH**



## **VITAPAN** EXCELL allows for:

• Top-class gingiva modeling for optimum red-white esthetic thanks to wide cervical dimensions





## • Vitality in play of shape

thanks to moulds with natural angle/curvature characteristics

# **FASCINATING PLAY OF SHADE AND LIGHT IN ALL FACETS**

#### VITAPAN EXCELL shows:

- **Good light transmission** thanks to pronounced enamel area
- Light dynamics with vitality thanks to the integrated opal effect
- Brilliant play of light
   thanks to a multifaceted surface texture

Good light transmission VITAPAN EXCELL shows a natural translucency in the incisal area for a natural play of light.



## Integrated mamelon/opalescence Thanks to the integrated opal effect, VITAPAN EXCELL shows a variety of natural shade facets.



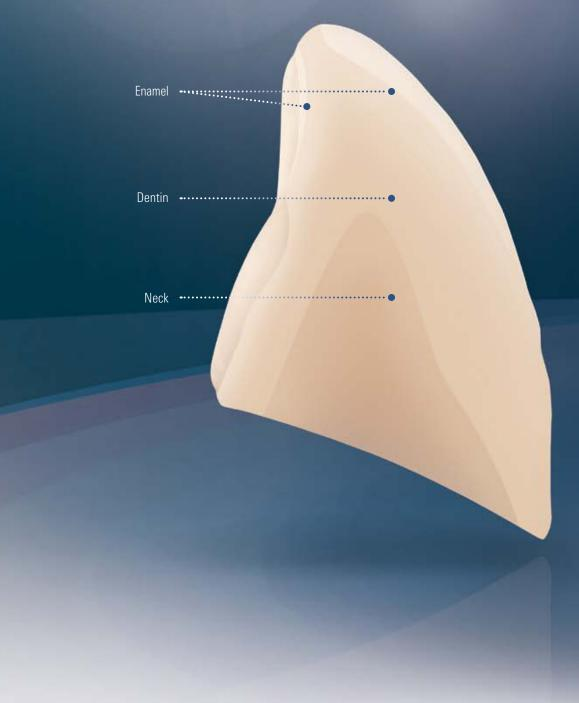
#### Multifaceted surface texture In order to ensure natural diffusion and reflection of light, VITAPAN EXCELL has a multifaceted surface texture.







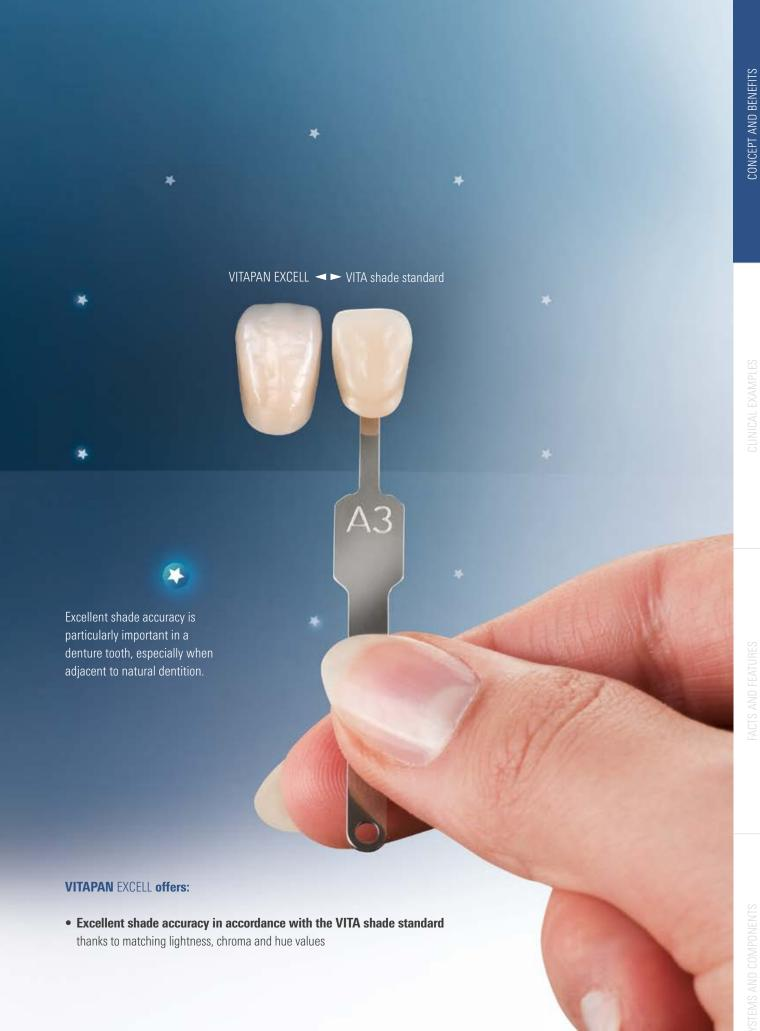
# NATURAL EFFECT, HARMONIOUS TRANSITION



#### VITAPAN EXCELL offers:

• Harmonic shade transmission from cervical area to incisal edge thanks to its unique 3D shade layering\*

<sup>\*)</sup> Systematic diagram of the VITAPAN EXCELL layer structure



# **CONCEPTS AND INDICATIONS**



**Anteror/Posterior combination?** 

A well-matched combination: VITAPAN EXCELL and VITAPAN LINGOFORM

- For outstanding prosthetics in terms of shape, shade and function
- Universal use in all prosthetic concepts, thanks to multifunctional design

**Occlusion concepts?** 

• For lingual/balanced occlusion concepts: e.g., according to Gysi, Prof. A. Gerber, APF/TiF, ABC

**Indications?** 

- Recommended for full and partial dentures
- Recommended for implant-supported dentures







# **VITAPAN EXCELL® IN CLINICAL USE**



→ INITIAL SITUATION: The esthetic appearance shows clear deficits.



Masticatory efficiency and phonetics were not satisfactory.



The esthetically and functionally deficient dentures showed significant occlusal abrasions.



An impression was taken of the alveolar ridges in the upper and lower jaw using prefabricated anatomical impression trays.



Seating of the individual impression trays must also be ensured during muco-dynamic movements.



A retentive undercut was incorporated in the wax rim (lower jaw) to secure the registration silicone.



Triangular grooves in the bite template (upper jaw) allowed for clinical repositioning and centric verification.



The centric condylar position was fixed with registration silicone and then checked.



Since VITAPAN EXCELL is modeled on natural dentition, a quick and individual wax setup is possible.



The patient was able to pronounce the letter "F" without difficulty with the wax try-in.



The three-dimensional, anatomically layered structure, combined with the multifaceted surface texture, allowed a natural play of shade and light.





# **FACTS AND FEATURES**

**VITAPAN** EXCELL® is a laboratory-tested denture tooth developed by technicians, for technicians. Now you can find out more about its materials, manufacturing process and lab users.





# **VITAPAN EXCELL® – 100 % GERMAN DENTAL ENGINEERING BY VITA**

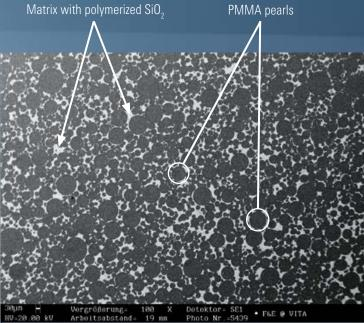




# **Development, design and mould construction**

Optimized for practical use

VITAPAN EXCELL was designed and constructed based on natural teeth. VITA's developers and engineers received input and ideas for the product from experienced dental technicians all around the world.



REM image of VITA MRP composite material; source: VITA R&D



# **MRP** composite material

For high durability

The VITAPAN EXCELL denture tooth is made of MRP (Microfiller-Reinforced Polymer matrix) composite material and has a highly cross-linked polymer matrix with homogeneously distributed, polymerized silicon dioxide filler particles.



# **Modern manufacturing process**

For top quality

VITAPAN EXCELL is manufactured at the VITA Zahnfabrik headquarters in south Germany, according to the strictest production and quality standards, to ensure that the prosthetics offer lasting reliability.

# Lab testing

For reliable use

Prior to its launch, VITAPAN EXCELL was tested in a number of labs around the world in order to ensure the quality and reliability of the denture tooth.



German engineering combined with clinical expertise in dental technology — since 1924

# **LABORATORY-TESTED: 96% SATISFACTION WITH VITAPAN EXCELL®**

# **Expert opinions on the esthetic appearance of VITAPAN EXCELL®**

"The shape and surface texture are beautiful, everything looks very natural!"

Urban Christen, DD, denturist, Hunzenschwil, Switzerland



"The texture, the shade transition, the dentinincisal ratio ... it all gives the tooth a great vitality!" Daniel Sperlich, MDT, Freiburg, Germany

"The combination of layering, translucence, texture and brilliance are what makes the denture tooth so lifelike!"


Conrad Frerichs, MDT, Oldenburg, Germany



"The really interesting thing about VITAPAN EXCELL is its lifelike shape and shade."

Berit Hantusch, DT, Bautzen, Germany





#### Results according to beta testing by dental technicians\*

## • 96% satisfaction with esthetic appearance 96% of the technicians included in the survey rated the esthetic appearance of VITAPAN EXCELL as "good" or "very good"

#### • Shape, shade and texture rated especially high

The technicians in the survey were particularly impressed with the shape, shade and surface texture of VITAPAN EXCELL

<sup>\*)</sup> Source: Survey as part of VITAPAN EXCELL testing in selected dental laboratories (N=25), Study and report: 4eins41 Corporate Management and Market Research, 10/2016 ([1], see back of brochure)



Now let's take a closer look at the variety of shades and shapes, recommended combinations and available system components.



## **SHADES AND MOULDS**

#### **VITAPAN EXCELL® Anterior**

#### > Available shades?

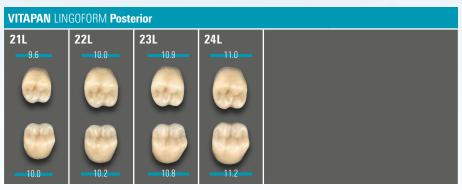
- 28 x VITA SYSTEM 3D-MASTER® shades 0M1, 0M3, 1M1 5M3\*
- 15 x VITA classical A1–D4® shades A1–D4 (without B1)

#### **VITAPAN® LINGOFORM Posterior**

#### > Available shades?

- 27 x VITA SYSTEM 3D-MASTER® shades 0M3, 1M1 5M3
- 15 x VITA classical A1–D4® shades A1–D4 (without B1)





# **RECOMMENDED COMBINATIONS**

<b>VITAPAN</b> EXCELL Anterior		<b>VITAPAN</b> LINGOFORM Posterior	
UJ / No.	LJ / No.	UJ / No.	LJ / No.
<b>041</b> 41.3	<b>L33</b> 33.2	<b>21L</b> 30.1	<b>21L</b> 30.7
<b>043</b> 43.1	<b>L33</b> 33.2	<b>21L</b> 30.1	<b>21L</b> 30.7
<b>045</b> 45.1	<b>L35</b> 35.3	<b>22L</b> 31.6	<b>22L</b> 32.1
<b>047</b> 47.3	<b>L37</b> 37.3	<b>22L</b> 31.6	<b>22L</b> 32.1
<b>049</b> 49.1	<b>L39</b> 39.0	<b>23L</b> 34.2	<b>23L</b> 34.8
<b>051</b> 51.4	<b>L 41</b> 41.2	<b>24L</b> 35.8	<b>24L</b> 36.4

VITAPAN EXCELL Anterior		VITAPAN LINGOFORM Posterior	
UJ / No.	LJ / No.	UJ / No.	LJ / No. press mm
<b>T42</b> 42.0	<b>L33</b> 33.2	<b>21L</b> 30.1	<b>21L</b> 30.7
<b>T44</b> 44.1	<b>L33</b> 33.2	<b>21L</b> 30.1	<b>21L</b> 30.7
<b>T46</b> 46.2	<b>L35</b> 35.3	<b>22L</b> 31.6	<b>22L</b> 32.1
<b>T47</b> 46.9	<b>L37</b> 37.3	<b>22L</b> 31.6	<b>22L</b> 32.1
<b>T48</b> 48.1	<b>L37</b> 37.3	<b>22L</b> 31.6	<b>22L</b> 32.1
<b>T50</b> 50.0	<b>L39</b> 39.0	<b>24L</b> 35.8	<b>24L</b> 36.4
<b>T54</b> 54.4	<b>L41</b> 41.2	<b>24L</b> 35.8	<b>24L</b> 36.4
<b>R45</b> 45.4	<b>L35</b> 35.3	<b>22L</b> 31.6	<b>22L</b> 32.1
<b>R47</b> 47.0	<b>L37</b> 37.3	<b>22L</b> 31.6	<b>22L</b> 32.1
<b>R49</b> 49.1	<b>L39</b> 39.0	<b>23L</b> 34.2	<b>23L</b> 34.8
<b>\$46</b> 46.3	<b>L35</b> 35.3	<b>22L</b> 31.6	<b>22L</b> 32.1

# **ASSORTMENTS AND STORAGE**





#### **VITAPAN EXCELL mould charts**

Handy metal case with all moulds for selecting teeth:

• VITAPAN EXCELL Anterior

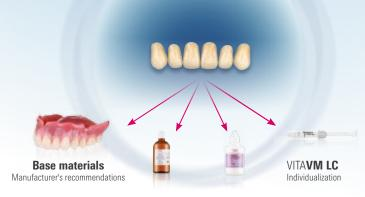
#### **VITAPAN EXCELL tooth storage**

- X-small\*: 67 Sets/402 Anteriors
- Small\*: 134 Sets/804 Anteriors
- Medium\*: 268 Sets/1,608 Anteriors
- Large\*: 400 Sets/2,400 Anteriors

Available in VITA classical A1-D4® and VITA SYSTEM 3D-MASTER® shades.\*\*

\*) We are also happy to create a tooth storage system according to your individual specifications.
\*\*) see available shades

# **SYSTEM COMPONENTS**



VITACOLL Bonding

VITA**VM CC** Masking/Fixation

## **IDEAL SOLUTIONS FOR THE TREATMENT WORKFLOW**

#### Moulding/ model fabrication



 When taking situational/functional impressions, use appropriate impression trays and impression materials.

# Shade determination\*



 For the shade determination of the remaining dentition, use VITA Easyshade V or a VITA shade guide.

## Model analysis/ mould selection



• Use the VITA mould chart after the model analysis of the tooth shape(s) to select the appropriate VITA denture teeth.



 Use appropriate wax and processing tools for the wax setup and chewing simulation.

# Bonding



 For a secure bond of VITA denture teeth to the base materials, use the adhesive agent VITACOLL.

# Base fabrication



Use the cold/hot polymerisate recommended by VITA for the fabrication of the base, e.g., using an injection or pressure-packing technique.

#### **Finishing**



 For the fabrication, use suitable polishing instruments and, for individualization, the veneering composite VITA VM LC.

<sup>\*)</sup> Visual or technical shade determination only takes place if there is any remaining natural dentition.

## **WE ARE HAPPY TO HELP**

> More information about the products and processing is also available at **www.vita-zahnfabrik.com** 



## Hotline Sales Support

Ms. Carmen Holsten and her team in the Internal Sales Department will be glad to assist you with orders or questions about delivery, product data and marketing materials.

Phone +49 (0) 7761 / 56 28 84
 Fax +49 (0) 7761 / 56 22 99
 8 a.m. to 5 p.m. CET
 E-mail: info@vita-zahnfabrik.com

## Technical Hotline

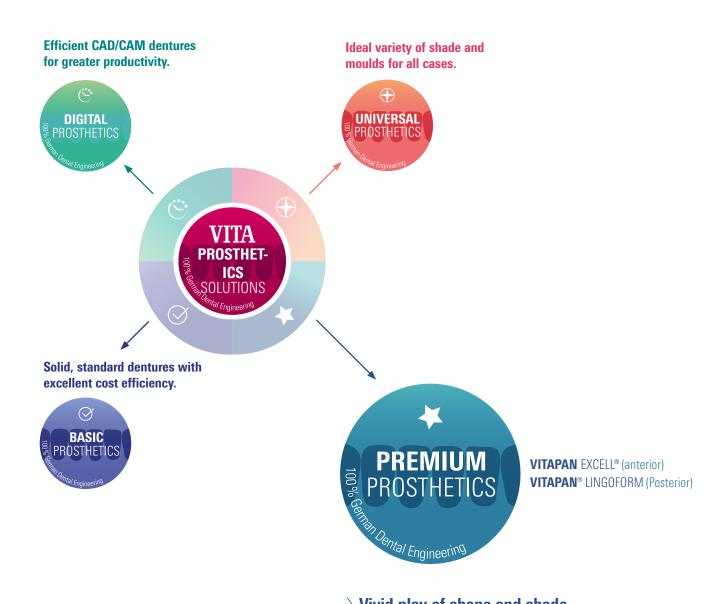
If you have technical questions concerning VITA DENTURE SOLUTIONS, you can contact Dr. Michael Tholey and his technical service team.

Phone +49 (0) 7761 / 56 22 22
 Fax +49 (0) 7761 / 56 24 46
 8 a.m. to 5 p.m. CET
 E-mail: info@vita-zahnfabrik.com



# **VITA PROSTHETIC SOLUTIONS**

For ideal dental prosthetics: natural, reliable, rich in variation.



## Vivid play of shape and shade for natural results.

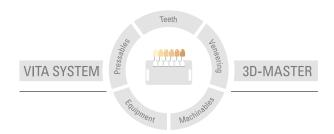
#### Manufacturing high-end dentures

VITA PREMIUM PROSTHETIC offers you high-value MRP-composite teeth with a naturally vivid play of shape and shade for the ideal, highly esthetic full, partial and implant-retained dentures.

More information on VITAPAN EXCELL is available at: www.vita-zahnfabrik.com/prosthetics

#### 1. VITAPAN EXCELL testing survey:

4eins41 Corporate Management and Market Research Andreas Kuderer, Proprietor, Karlsruhe, Germany Report: 10/2016



Please note: Our products must be used in accordance with the instructions for use. We accept no liability for any damage resulting from incorrect handling or usage. The user is furthermore obliged to check the product before use with regard to its suitability for the intended area of applications. We cannot accept any liability if the product is used in conjunction with materials and equipment from other manufacturers that are not compatible or not authorized for use with our product and this results in damage. The VITA Modulbox is not necessarily a component of the product. Date of issue of this information: 2022-03

After the publication of this information for use any previous versions become obsolete. The current version can be found at www.vita-zahnfabrik.com

VITA Zahnfabrik has been certified and the following products bear the CE mark:

**C**€0124:

VITAPAN EXCELL\*, VITA AKZENT\* LC, VITAPAN\* LINGOFORM, VITACOLL\*, VITAFOL\*H, VITAVM\*LC and VITAVM\*CC

The products/systems of other manufacturers mentioned in this document are registered trademarks of the respective manufacturers.

MD



VITA Zahnfabrik H. Rauter GmbH & Co.KG Spitalgasse 3 · 79713 Bad Säckingen · Germany Tel. +49(0)7761/562-0 · Fax +49(0)7761/562-299 Hotline: Tel. +49(0)7761/562-222 · Fax +49(0)7761/562-446 www.vita-zahnfabrik.com · info@vita-zahnfabrik.com

facebook.com/vita.zahnfabrik