



VITA – perfect match.



# **Masterful – to give you the best results**



#### Precision that you will love. Reliably!

With VITA VMK Master, VITA offers you a precise and natural feldspar veneering ceramic that provides masterful results for all classical alloys – whether cast, milled or sintered.

The results of VITA VMK Master provide you with precise and quality-controlled shade reliability. At VITA, we strive to achieve only the highest manufacturing standards – VITA materials are produced in the same location as the renowned VITA classical A1–D4 and VITA SYSTEM 3D-MASTER shade guides.

See for yourself! VITA VMK Master offers precise, esthetic results with reliable, brilliant shades – for all cases!



Zirkonzahn® chrome-cobalt disc

#### Benefits at a glance

- Precise and reliable processing, for quick and easy learning.
- An uncompromising material when it comes to reliability and esthetics.
- Proven processing characteristics, such as improved modeling properties, simple handling and minimum shrinkage behavior (which allows the crowns to be produced with just one firing).
- Can be individualized using VITA AKZENT Plus.
- Available in VITA SYSTEM 3D-MASTER and VITA classical A1 D4 shades.



# **The best performance – see for yourself**

The best performance

#### Our knowledge and experience translate to your esthetics

VITA ranks among the top pioneers of the dental industry. Today, our overall developments and knowledge provide the basis for material-specific achievements and clinical success all over the world.

VITA Zahnfabrik established a metal-ceramic veneering system on the market more than a half century ago – the first in all of Europe at the time.

In doing so, VITA VMK Master allows a scope of application for all ceramic requirements to be fulfilled individually and with high shade brilliance.



Natural fluorescence

#### Benefits at a glance

- Brilliant shade results due to convincing chroma and natural fluorescence.
- Broad application possibilities from simple objectives to complex patient cases with individual characteristics.
  - High process reliability, thanks to many years of experience.



## The best performance



Figure 1a\* The old crowns do not match the remaining dentition in terms of their shape, shade, level of opacity or surface structure, and have an unnatural appearance.



Figure 1b\* With a play of light similar to that of dentin, the new crowns have a much more natural appearance.



#### Figure 2a\*

The replication of strongly abraded dentition requires the reconstruction of all typical characteristics of bruxism.



#### Figure 2b\*

The crown on tooth 11 is based on its natural counterpart (tooth 21): sharp incisal edges, cracks and fissures, wear facets and shade characteristics typical of the age group.

## The best performance



Figure 3a\*

The crown on tooth 22 looks completely out of place in comparison to the tooth beside it (tooth 21) and to its counterpart tooth (tooth 12).



*Figure 3b\* The new crown (tooth 22) with its strong basic shade and enamel effects is perfectly matched to the adjacent dentition.* 



#### Figure 4a\*

The shade, shape and surface of the restoration make tooth 22 immediately stand out as a denture.



#### Figure 4b\*

The illusion of depth and the vivid play of light provide the new crown (tooth 22) with the same natural radiance as the adjacent dentition (tooth 21).

## The best performance



Figure 5a\* The adjacent dentition provides a model for the distinct age-specific opacity of the reconstruction.



Figure 5b\* Thanks to the perfect replication of the opacity and fluorescence typical of a young tooth, the crown on tooth 12 blends seamlessly into the row of teeth.



#### Figure 6a\*

With depth effects and a distinct youthful opalescence, the light basic shade of tooth 21 beside it presents a particular challenge in this case.



Figure 6b\* The new crown (tooth 22) impresses with natural depth effects, a vivid play of colors and opalescence typical of the age group.

## The best performance



Figure 7a\* With regard to important characteristics such as shade, surface and shine, tooth 21 does not match tooth 11 beside it.



Figure 7b\* The metal ceramic crown 21 is not recognizable as a restoration because it reflects all the characteristics of its natural neighbors.



#### Figure 8a\*

Tooth 11 was used as a model for the tooth that had broken off (tooth 21), thanks to its particular characteristics: a light basic shade, distinct translucence, intact incisal edge and enamel effects similar to mother-of-pearl.



#### Figure 8b\*

Crown 21 is a convincing replica of the tooth beside it, both in terms of shade and enamel effects, and demonstrates all the characteristics, including mother-of-pearl.

# **Precise – to meet your requirements**



Precise

#### Always one layer better

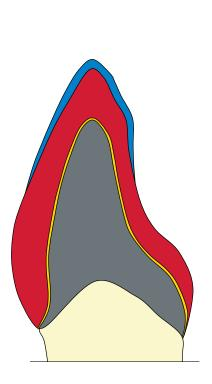
Our developers work daily on materials that enable you to achieve maximum results with minimal effort. For instance, our opaque material covers the framework after only one firing, whether using powder, paste or the spray-on technique.

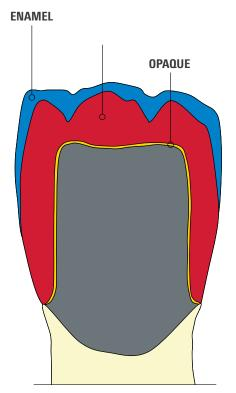
The more intuitive the application, the more you can concentrate on the critical details. That's why our focus is on the classic standard layering, allowing you to experience all the advantages of a precise, fast and convincing process from the start.

#### **Benefits at a glance**

Classic layering for intuitive handling.

- Convincing material properties, such as reduced shrinkage, significant time savings and permanent shade stability.
- Extremely economical and esthetically convincing results.





Classic layering technique

Precise

### VITA MODELLING FLUID RS for extra moisture

Thanks to the smooth consistency of the ceramic, you can always maintain the required level of moisture for the object. That suits the wet-in-wet approach to layering and allows the shades to blend into each other during layering. This in turn supports diffuse light effects, which can only be fully appreciated once finishing has been completed.

#### Benefits at a glance

Excellent stability.

Extended processing time.





Precise

#### For more reliability: VITA NP BOND

VITA VMK Master offers the highest processing tolerance on nearly all precious metal-free alloys and is successfully used worldwide. If metal-related CTE irregularities do occur during the cooling phase, VITA NP BOND Paste also offers the required reliability that you expect.

Like a buffer, the innovative bonder evens out the CTE-related tensions and guarantees a secure bond between framework and ceramic – every time. Whether you're using frameworks of laser-sintered, CAD/CAM-milled or cast precious metal-free alloys.

#### Benefits at a glance

Extremely reliable, even for individual alloy-specific processing times.

- Simple processing, reliable bond and ready-to-use paste.
- Warmer golden hue for esthetic results.

We have tested the following alloys for you: https://www.vita-zahnfabrik.com/npbond



Ready-to-use VITA NP BOND Paste



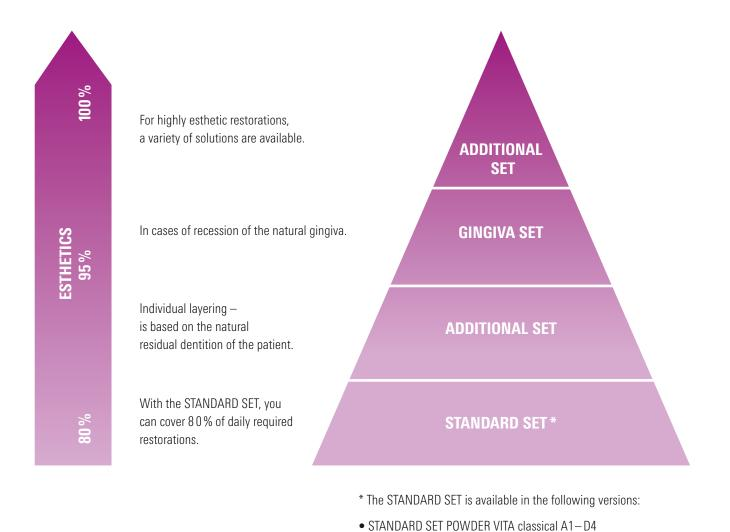
Warm hues for metals

Flexible – thanks to a wide range of options

## Flexible

#### VITA VMK MASTER® assortment design

VITA VMK offers you a large and comprehensive assortment with solutions for nearly every task. The better the system, the broader the application possibilities.

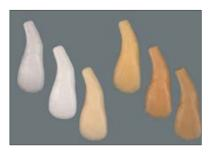


STANDARD SET POWDER VITA SYSTEM 3D-MASTER
STANDARD SET PASTE VITA SYSTEM 3D-MASTER

VITA VMK Master<sup>®</sup> STARTER SET POWDER VITA SYSTEM 3D-MASTER<sup>®</sup>
 VITA VMK Master<sup>®</sup> STARTER SET POWDER VITA classical A1-D4<sup>®</sup>

## Flexible

## VITA VMK Master® MARGIN



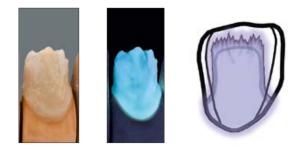
Thanks to the patented procedure for the manufacture of VITA shoulder (MARGIN) materials, the veneering ceramic can be processed in a similar way as acrylic materials.



### VITA VMK Master® LUMINARY



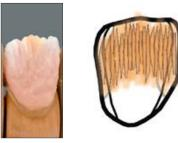
Highly fluorescent materials to control the depth of the restoration fluorescence.



### VITA VMK Master® DENTINE MODIFIER



For coloring the inside to obtain effects of depth.



## VITA VMK Master® CERVICAL



For enhancing the effect of depth.





#### VITA VMK Master® TRANSLUCENT



Eight translucent shade nuances for the reproduction of the widest range of transparences of the natural tooth enamel.





## Flexible

## VITA VMK Master® NECK



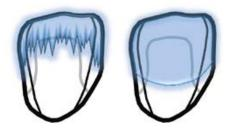
Perfect shade reproduction in the cervical area can be supported with the NECK materials.



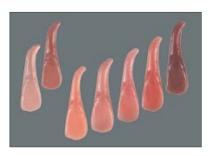
## VITA VMK Master® PEARL / OPAL TRANSLUCENT



Mother-of-pearl shimmer, creates the opal effect of young and translucent teeth.



## VITA VMK Master<sup>®</sup> GINGIVA / GINGIVA OPAQUE



For shade-accurate restoration of soft tissue losses.



#### VITA VMK Master® WINDOW

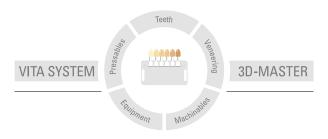


Glass-clear WINDOW materials



VITA VMK Master veneering ceramic is available in VITA SYSTEM 3D-MASTER and VITA classical A1–D4 shades. Shade compatibility with all VITA SYSTEM 3D-MASTER and VITA classical A1–D4 materials is ensured.

With the unique VITA SYSTEM 3D-MASTER, all natural tooth shades can be systematically determined and perfectly reproduced.



**Please note:** Our products must be used in accordance with the instructions for use. We accept no liability for any damage resulting from incorrect handling or usage. The user is furthermore obliged to check the product before use with regard to its suitability for the intended area of applications. We cannot accept any liability if the product is used in conjunction with materials and equipment from other manufacturers that are not compatible or not authorized for use with our product and this results in damage. The VITA Modulbox is not necessarily a component of the product. Date of issue of this information: 2024-03

After the publication of this information for use any previous versions become obsolete. The current version can be found at www.vita-zahnfabrik.com

VITA Zahnfabrik has been certified and the following products bear the mark  $\mathbf{C} \in 0.124$ :

VITA VMK Master® · VITA AKZENT® Plus

I MD Rx Only

# VITA

■ VITA Zahnfabrik H. Rauter GmbH & Co.KG Spitalgasse 3 · 79713 Bad Säckingen · Germany Tel. +49 (0) 7761/562-0 · Fax +49 (0) 7761/562-299 Hotline: Tel. +49 (0) 7761/562-222 · Fax +49 (0) 7761/562-446 www.vita-zahnfabrik.com · info@vita-zahnfabrik.com f facebook.com/vita.zahnfabrik